


# President's Message July & August 2017



Hello Everyone.

July & August have been slow, hot, and wet months here at SACA Headquarters. This month's newsletter says it all and we are gearing up for an exciting fall.

...Stay tuned!

## Craig Wunderlich, SACA President 2017

**Note:** Watch for an upcoming SACA e-mail with the date, time & location

of our annual September election meeting.
A slate for 2018 Board of Directors slate will be presented.

#### Table of Contents for SACA July & Damp; August 2017 Newsletter (just click!)

PRESIDENT'S MESSAGE

SACA Upcoming Shows - at the Botanical Garden & the Valdez Library!

Sales Opportunity - at the Pottery Barn's "Pop-up Shops"!

**Animal Sculpture Workshop with Mariah Clearwater!** 

**Clay Videos Explained** 

**Videos of Clay Techniques!** 

**SACA Board Contacts** 

### **SACA Show**

for Juried Members at the

## Tucson Botanical Gardens

Friday and Saturday,

Sept. 22nd & 23rd, 2017

**Note: to unload**, enter at <u>east end of parking lot</u>, thru large gates.

after unloading, move your car offsite!

There's a large Fry's parking lot at the SE corner of Grant & Alvernon!!

Thurs...4 pm-Setup Crew starts Thurs...6 pm-Artists set up work Thurs...6:30 pm-Meeting for all Artists

(Have 2 inventory sheets & price tags attached w/the items price, inventory # & your name)

Fri.......6 am-arrive & finalize booth!
Fri......8:30 am-start selling!



Joel D

Fri or Sat...All Artists work one (1) shift at SACA booth taking payments!

## Saturday at End of Show, All participants help clean up!!!

The Gardens are open late Friday night which also coincides with a Farmers' Market as well, So,...we expect good traffic for the show!

The show will be similar in format to the Tohono Chul Show, w/the Gardens retaining 25% of sales.

#### Registration Fee \$30

#### **NOTE:**

Tables, Tablecloths & Grids are provided!
Carts are available for "moving stock in"
e-mail Clydean if you need electricity!

## The Show filled quickly (25) & Registration is Closed!

Last minute cancellations are possible, so, if you're a juried member & are interested...

Click: to e-mail Clydean

## Valdez Main Library Art Show

in November, 2017

## A Fabulous Opportunity!

Non-Juried SACA Members!!! Only!

Display your work at the Downtown Valdez
Main Library in November, 2017

#### 3 entries per person (12 in. max in any dimension) w/Application & Photos

To apply or for more info,....

Click: to e-mail
Clydean

# Great Show Opportunity!

Looking for an

Amazing Place
to Show & Sell your Work?

Join the Weekend

## Read about a SACA Artist

Who Participated in the "Pop-Up Shops"!

#### Laura Stiltner

will be there again in September

## Pottery Barn "Pop-Up Shops"

at La Encantada

#### They're looking for artists

with appealing work that compliments their home furnishings!

#### **Co-market the event**

via your social media & mailing lists, the more people attending means more sales!

## There's no charge to host a "Pop-Up Shop"!

Artists write their own sales & collect money directly!

#### If you're interested,

please contact Tina and feel free to send her some photos!

### Contact Person - Tina Pottery Barn at La Encantada

2905 E. Skyline Drive

Click For More Info:

#### Quote: "It was fun!"

"Here's a pix of my setup!" I sold 8 pieces for \$200 in 5 hrs!"

"I felt it was well worth it.
I've have been invited back to do the entire weekend, open to close.
and I'm going to do it again as soon as I can get product produced!"

Laura's Sales Tip: "talking to every customer coming in gets them to stay & look awhile!




# A Raku Opportunity!

Try out

&
learn about

Raku

with



Glennda Neff & Ray Kuhn

Every 2nd Friday of the Month

Glennda
Neff's Studio
"Laughing
Witch
Pottery"
1510 W.
Avocado St.



**July 14th**, 4pm - 8pm

RSVP Glennda

or, call Glennda for more info.







v

# Clay Classes at Pima County Northwest Art Center

7770 N. Shannon Rd. Tucson, AZ

(Corner Shannon & Magee)



For more Class information & to register online! <a href="https://www.pima.gov/nrpr">www.pima.gov/nrpr</a>

#### Clay Fun-damentals

This class is for those who are creating with clay for the first time or would like to join NWAC weekly classes.

We will spend two classes making a bowl, cup, or a baking dish!

This structured 2-class clay project will get you ready

for basic clay Fun-damentals!

Learn hand building, sculpture, glazing, firing, studio practices and a demo of throwing on the potter's wheel.

\$15 Materials fee payable to instructor at first class.

#### Throwing on the Potter's Wheel

Class will cover basic throwing skills

Beginners work on bowls, cups and vases. More advanced students work on lids, closed forms, platters and altering.

Specific assignments and demos given by the instructor will build your clay skills.

Students need a basic tool kit & must purchase Cone 10 clay (\$15/25lbs) at the facility.

Materials fee of \$5 is payable to instructor at first class meeting.

Pre-requisite: Clay Fun-damentals
Instructor: Leila Lindeman

9 Sessions (3hrs) \$105-\$120 2 start dates

(Afternoon Classes)
See online schedule for details!

No Pre-requisite

Instructor: Jada Ahern BFA & various instructors

3 Sessions (3hrs) \$50 3 starting dates (Afternoon & Evening Classes)
See online schedule for details!

#### **Weekend Warrior**

Independent study time for clay students currently enrolled in weekly classes at NWAC.

Weekend hours for self-motivated students who can work independently.

Pre-requisite: Instructor Permission Instructor: Jada Ahern & other Instructors

1 Session (6hrs) \$25 3 starting dates (10am-4pm Classes) See online schedule for details!

#### **Spirited Sculpture (Clay)**

Students will create spirited human, animal or abstract sculptures with use and functionality in mind. We will work with your unique imagination and images!

Students need a basic tool kit & must purchase Cone 10 clay (\$15/25lbs) at the facility.

Materials fee of \$5 is payable to instructor at first class meeting.

Pre-requisite: Clay Fun-damentals
Instructor: Jane Norskog

3-4 Sessions (3hrs) \$45-\$60 4 start dates (Afternoon Classes)
See online schedule for details!

#### **Creative Clay for the Kitchen**

Create beautiful functional pieces for use in the kitchen.
Students hand build and throw (on the potter's wheel) in an effort to present food with beauty and grace.

Specific pieces for specific purposes will be considered.

We will also investigate functional drinking, baking and serving pieces.

Students need a basic tool kit and must purchase
Cone 10 clay
(\$15/25lbs) at the facility.

Materials fee of \$5 is payable to instructor at first class meeting.

Pre-requisite: Clay Fun-damentals
Instructor: Leila Lindeman

8-9 Sessions (3hrs) \$105-\$120 2 start dates

(Afternoon Classes)
See online schedule for details!

### Advanced Clay Hand Built & Thrown

Adv. experienced clay artists welcome with instructor permission.

Students will be self-moti vated & able to work independently.

Students need a basic tool kit and must purchase Cone 10 clay (\$15/25lbs) at the facility.

Materials fee of \$5 is payable to instructor at first class meeting.

Pre-requisite: Instructor Permission!

Instructors:

Kathy Hacker & Brenda Arwood Kathy Hacker & Leila Lindeman

4-8 Sessions (3-4hrs) \$60-\$120 2 start dates (Afternoon & Evening Classes)
See online schedule for details!

#### Classic Clay (Pottery/Clay)

We will cover many clay techniques including slab building, coiling, throwing on the potter's wheel, sculpture, glazing, and firing.

Specific assignments from the instructor will build your clay skills. Self-motivated students can work independently.

Students need a basic tool kit and must purchase Cone 10 clay (\$15/25lbs) at the facility.

Materials fee of \$5 is payable to instructor at first class meeting.
(No classes 11/23)

Pre-requisite: Clay Fun-damentals

Instructors: Jada Ahern BFA Brenda Arwood

10 Sessions (3hrs) \$105-\$120 8 start dates

(Morning & Evening Classes) See online schedule for details!

#### Independent Clay Study

Independent study time for clay students currently enrolled in weekly classes at NWAC.

Work on your special projects and improve the quality of your work in this class designed for any level to work independently!

#### Sorry, No Makeup Classes!

*Pre-requisite: Instructor Permission* Instructors:

Jada Ahern BFA Brenda Arwood Kathy Hacker Leila Lindeman Jane Norskog Laurie Dunham

2-4 Sessions (3hrs) \$20-\$40 4 start dates
Afternoon Classes)
See online schedule for details!

#### Clay Murals

In this 4-week class, each student will design, create, glaze and mount an up to 12"x18" three dimensional relief wall mural.

We will build simple sculptural relief pieces from images you bring to the first class (images/ideas will be available in class).

Grouting and framing options
will be demonstrated
with instructions for home finishing.

\$25 materials fee includes clay, glaze, mastic, and backer board paid to the instructor at the first class.

No Pre-requisite:

Instructor: Laurie Dunham

4 Sessions (3hrs) \$100 1 starting dates
(Afternoon Class)
See online schedule for details!

### Make it, Glaze it & Take it!

In this two meeting class for all levels, you will be guided through creating a specific clay project.

We will come together for a 2nd meeting to glaze our work.

Pickup finished pieces a in 2-4 weeks.

Choose your class (A to D) according to your favorite project!

A. Totally Textured Serving Platter (7070)

B. Bird, Bird, Bird - Table Top Totem (7071)

C. Four Sweet Dessert Dishes (7072)

D. Fish Bones -Hanging Totem (7073)

A \$15 materials fee is due for each class.

Pre-requisite: Instructor Permission Instructor: Jada Ahern & other Instructors

2 Session (3hrs) \$50 4 starting dates (Morning & Evening Classes) See online schedule for details!

### Advanced Southwestern Animal Sculpture Workshop

(Previous experience helpful, but NOT necessary!)

with
Mariah Clearwater
a SACA Member

Oct 7th & 8th, 2017

Mariah Clearwater is Tucson's hidden treasure!!!

...an accomplished sculptor & equally wonderful teacher, she's a fantastic resource for SACA Members & others to learn new skills!!!

(PS Learn about armatures for standing figures!!!)



Your Choice of Southwestern "Standing" Animal

Horned Owl Javelina/Pig or Bull/Cow SACA Members \$165 (Non-Members \$185)

The Tucson Clay Art Center 1703 E. Fort Lowell 520-955-7350

Click for More Info

### NEW!!!...

We've added **clay videos**to our newsletter!

## We'd love video ideas!

Click to leave a suggestion or request!

Not knowing what to expect, we'll start with 4 per month.

#### **NOTE:**

Our Newsletter's video's pix are rather tiny thumbnails.

With so many incredible videos of clay techniques available, ...it's a wonderful resource & it's free!!!

We'll try to vary beginner thru advanced techniques

& showcase the work of lesser known, but fabulous clay artists (of, course)!

## to watch it in a larger format...

click on our tiny thumbnail, which will take you to the larger version at YouTube!

& then save the best ones to your own personal YouTube library at YouTube.com!



Handmade Garlic Grater
& Mass Production Tips,
How to texture a grater!
with Cooking with Chef EJ

Impressive mass production techni ques & a demo on how to add a "texture" for grating garlic!



3 Smart and Simple Bisque Clay Hump Mold Making!

with Kari Radasch from Ceramic Arts Daily

#### **NOTE:**


This video is for sale from CAD, but Kari shares enough info for anyone to get started making slump molds by themselves!



Lyons demonstrates
unique ways to
apply various textures,
colored clays & slips
to a project!
with Mitch Lyons
NOTE:

Award-winning clay artist
Mitch Lyons shares with you
some of the unique techniques
he's developed over
the past four decades.

This video is for sale, but Mitch shares enough info for anyone to get started with his brilliant techniques!



Underglaze
Transfer Technique
using laser toner (copies)
as a resist!

with Stearns Ceramics

A very clever way to transfer a pattern to clay using Amaco Velvet Underglazes painted onto laser paper copies using the printed toner areas as a resist!

## **Clay Community Information**

SACA offers opportunities for those interested in clay to share their pass ion, inspire each other, & share r esources

Toward that end, SACA offers many possibilities to share information among its members and the clay community at large.

**Among these are:** 

- \* SACA Facebook page at https://www.facebook.com/SouthernArizonaClayArtists
- \* SACA Website at <a href="www.SouthernArizonaClayArtists.org">www.SouthernArizonaClayArtists.org</a>
  The redesigned website has a new events calendar, so check it out.
  There is a contact page where you can send your information as well.
- \* SACA & Community Email Information
  Contact Jan Bell
- \* **SACA Newsletter** direct to your email inbox via ConstantContact:

  Contact Louise
- \* BLOG: Beads of Clay ,...the Creative World of Ceramic Bead Artisans

Learn about the world of handcrafted ceramic beads, buttons, pendants & components from our talented and knowledgeable Artisans.

<a href="http://www.blog.beadsofclay.org">http://www.blog.beadsofclay.org</a></a>

\*BLOG: Electric Cone 6 & Other Ways w/Clay,

Potters & Sculptors,...Making Rock from Mud "Crowd-sourcing information and learning for mid-fire ceramic artists"

Site's a little chaotic, but check the listing at the top of the home page!

Tons of interest groups, Q & A possibilites, member articles

Experienced potters very generously helping "newbies"

...I think you'll find it worth investigating!!!!

& it gets quite a bit easier to access with practice!

<a href="http://cone6pots.ning.com">http://cone6pots.ning.com</a>

## Share, & Promote Clay Related Events...!

Information about your upcoming shows, classes, events & possibilities in our community!

Contact us by "clicking" on the "blue links" above to the SACA Newsletter, Website, Facebook or Community e-mail!

#### **PLEASE NOTE:**

If the event isn't SACA Sponsored, ...We need to know the following:

- 1. Name of the Event (like Oro Valley Art Show)
- 2. Event's Sponsor (like TSAG)?

- 3. Names of SACA Members involved?
- 4. Event's Date. Time & Location
- 5. Fees, if applicable

#### **PLUS:**

- 6. Brief **Description** of event?
- 7. Photo related to event in jpeg (any size)?
- 8. Link to application or event, if applicable?
- 9. Phone Number for More Info?



# Southern Arizona Clay Artists

For Suggestions, Comments or more information,....

Please click to e-mail Louise

## SACA Board Member 2017 Contact info:

Craig Wunderlich:PresidentClick for PresidentLaura Stiltner:Vice PresidentClick for Vice PresidentLaura Stiltner:MembershipClick for MembershipLaura Stiltner:SocialsClick for SocialsClydean Troner:ShowsClick for Shows

assisted by Martha Cordova (Member at Large)

Janet Burner Secretary...... Click for Secretary

Louise Buth: Newsletter...... Click for Newsletter

Lavonne McCord: Treasurer ...... Click for Treasurer Jurying Click for Jurying Chrystyln Hess-Kret:

Theresa Paolucci: Public Relations...... Click for Public Relations

Glennda Neff: Classes...... Click for Classes

assisted by Brenda Arwood (Member at Large)

Jerry Bird: Member at Large,...Supporting SACA in so many ways! Brenda Arwood: Member at Large,...Supporting SACA in so many ways! Kathryn Falk: SACA's Facebook,...Supporting SACA in so many ways!

Jan Bell: SACA's Member e-mail Notices & Researching Clay Info/Events

Jada Ahern: Empty Bowls!

> The SACA Board is always available to SACA Members, Please feel free to contact them for any of your concerns, questions or comments!

Thanks from all your Board Members!!!











